
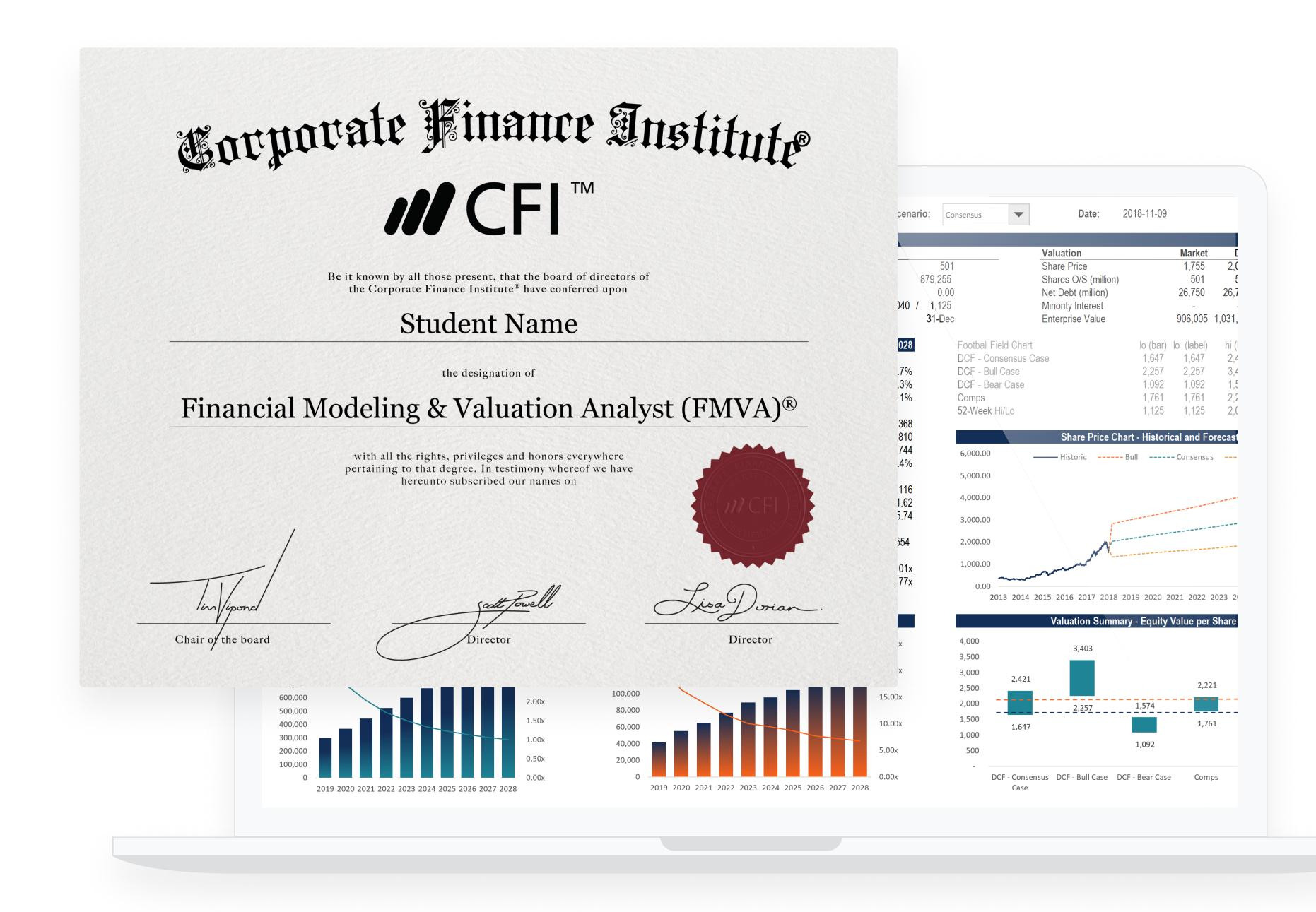
Financial Modeling & Valuation Analyst (FMVA)® Certification Program





CFI's Financial Modeling & Valuation Analyst (FMVA)®
Certification Program covers the most important skills required to become a world-class financial analyst including finance, accounting, Excel, financial modeling, valuation, budgeting, forecasting, presentations, dashboards, and strategy.



How It Works



100% online;

learn at your own pace



12 required courses(9 core and 3 electives)



Complete **real-world case studies** in Excel and PowerPoint



Earn a minimum passing grade of **80%** in each course assessment

Common Career Paths

- Financial Planning & Analysis
- Investment Banking
- Corporate Development
- Equity Research
- Private Equity & Venture Capital



24 total courses (12 required)



Recommended study time of 120 - 200 hours




127+ downloadable templates



Average completion time of 6 months

Financial Modeling & Valuation Analyst (FMVA)® Certification Program





All Courses

Prep Courses (optional)

- Accounting Fundamentals
- Reading Financial Statements
- Excel Crash Course
- Introduction to Corporate Finance
- Math for Corporate Finance
- Capital IQ Fundamentals

Core Courses (required)

- Financial Analysis Fundamentals
- Building a 3 Statement Financial Model
- Business Valuation Modeling
- Budgeting and Forecasting
- FP&A Monthly Cash Flow Forecast Model
- Scenario and Sensitivity Analysis
- Dashboard and Data Visualization
- PowerPoint and Pitchbooks
- Advanced Financial Modeling and Valuation (Amazon Case)

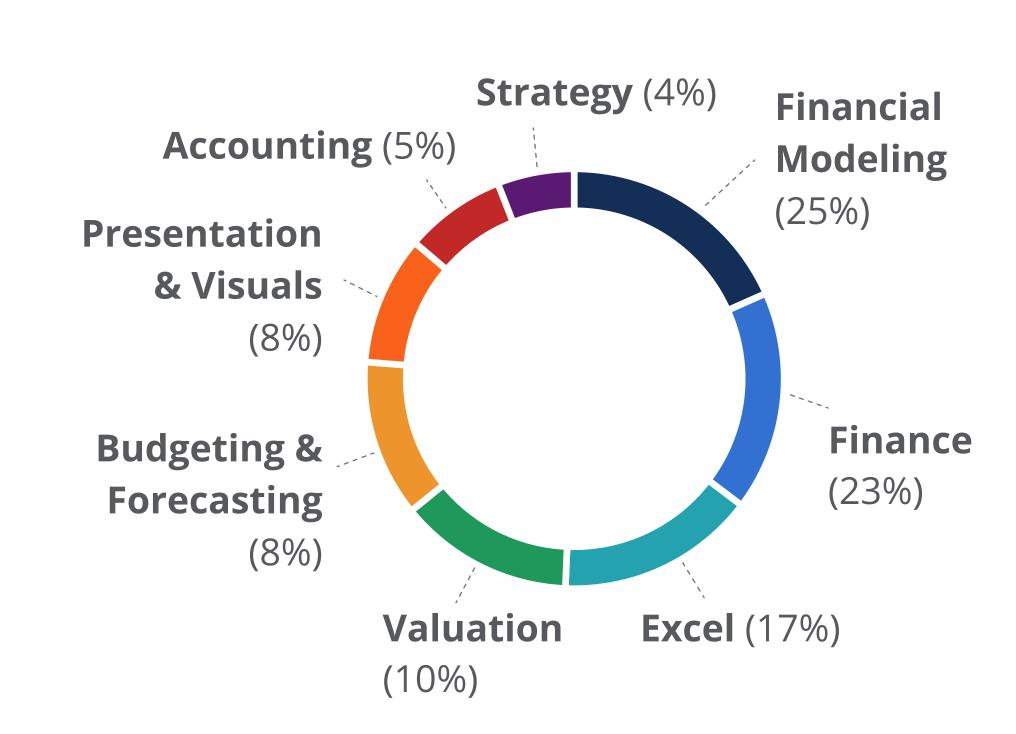
Elective Courses (choose 3)

- Advanced Excel Formulas
- Real Estate Financial Modeling
- Start-up/e-Commerce Financial Model and Valuation
- Mining Financial Model and Valuation
- Mergers and Acquisitions (M&A)
 Modeling
- Leveraged Buyout LBO Modeling
- Corporate and Business Strategy
- Renewable Energy Solar Financial
 Modeling
- Excel VBA for Finance

Template Library

Financial Modeling Templates

Curriculum Topics



Finance

- Present value, future value, net present value, terminal value
- Annuities and perpetuities
- Capital markets
- Capital raising process Initial Public
 Offering (IPO)
- Capital structure debt financing, equity financing
- Bond pricing, par value, coupon rate, yield to maturity

Valuation

- Comps analysis
- Precedents analysis
- Discounted cash flow (DCF) analysis
- Weighted Average Cost of Capital (WACC)
- Enterprise value, equity value multiples
- Free Cash Flow to the Firm (FCFF) and Free
 Cash Flow to Equity (FCFE)
- Net Present Value (NPV) and Internal Rate of Return (IRR)
- Sum-of-the-Parts (SOTP)

Accounting

- Balance sheet, income statement, cash flow statement
- Assets, liabilities, shareholders' equity
- Financial transactions
- Prepayments, accrued expenses, unearned revenue
- Operating cash flow, investing cash flow, financing cash flow
- Depreciation methods
- Working capital
- Property, Plant and Equipment (PP&E) and Capital Expenditures (CapEx)

Financial Modeling

- 3-statement financial modeling
- Discounted Cash Flow (DCF)
- Scenario and sensitivity analysis
- Monthly cash flow forecasting
- Accretion/dilution analysis
- Leveraged Buyout (LBO)
- Mergers & Acquisitions (M&A)
- Industry-specific financial modeling

Excel

- Functions and formulas (XNPV, XIRR, PMT, IPMT, VLOOKUP, CHOOSE, INDEX MATCH MATCH, OFFSET)
- Auditing tools (tracing precedents/dependents, go to special, conditional formatting)
- Data validation, data table, goal seek
- Solver and Macros

Budgeting & Forecasting

- Incremental, activity based, value proposition, zero based budgeting
- Break-even analysis, margin of safety
- Quantitative forecasting moving average, simple and multiple linear regression
- Variance analysis
- Budgeting tools goal seek, solver, consolidate, pivot tables

Presentations & Visuals

- Dynamic charts and graphs (football field chart, waterfall chart, tornado chart, gravity sort table, gauge chart, bullet charts, sparklines, combo chart)
- Professional pitch decks
- Financial dashboards

Strategy

- Strategic analysis process
- Corporate, business, functional-level strategy
- PEST and Porter's 5 forces
- Competitive advantage
- Key Performance Indicators (KPIs)
- SWOT analysis and lifecycle analysis
- Market segmentation and Porter's generic strategies
- Balanced scorecard